

Holywell Primary School

Tolpits Lane, Watford, Herts, WD18 6LL Tel: 01923 225188 email: <u>admin@holywell.herts.sch.uk</u> Headteacher: Mr Coert van Straaten MA. Ed, Dip Edu, NPQH

we are a learning community with the spirit to succeed

12th June 2020

Dear Parents/Carers

I am sure you will have heard in the press this week there are no plans to open schools more widely before the summer holidays. We have been promised more guidance, but in the meantime we are looking at ways to accommodate more children at school before the summer holiday. Currently we have 14 groups (bubbles) open, led by a member of staff, for pupils in Nursery, Reception, Year 1 and Year 6. As classes are split up into groups and with a growing numbers of key worker children in school we will only be able to accommodate a few extra pupils. We expect more parents to return to work next week so will monitor our numbers carefully and inform parents if more children are able to return to school.

Free School Meals



We had very little packed lunch requests from parents of pupils entitled to Free School Meals in Reception, Year 1 and Year 6 who have not returned to school this week. The link now has expired, but if your child is entitled to a Free School Meal and not returning to school then you are encouraged to contact the office and request a packed lunch which you can collect from school.

Activities – Partnership for Children

We would like to share a set of simple, practical activities for parents to help their children explore their emotions during times of change.



Please click on the link below:

https://www.partnershipforchildren.org.uk/uploads/Files/PDFs/Resilience%20Activit ies/Change%20and%20Loss%20Activities.pdf

Parent Meetings

As visitors are not yet allowed onto the school premises because of the Covid-19 outbreak

meetings with school staff will be online via Microsoft Teams. If you are invited to a meeting you will be emailed a link by the meeting organiser, this will include the date and time of your meeting. We ask you to kindly click on the link at the time specified. Any queries, please contact your meeting organiser by email.

















Secondary School Transfers – September 2021

A letter was sent out recently to parents of children in our current Year 5. This letter gives detailed information about how you go about applying to take the Consortium Test for the following schools -



- Croxley Dames
- Parmiter's
- Queens'
- Rickmansworth
- St Clement Danes
- Watford Grammar School for Boys
- Watford Grammar School for Girls

The test registration website address is -

http://www.swhertsschools.org.uk/

You may email your child class teacher with issues relating to their class work. Teachers email addresses are:

Nursery		Mrs J Hewett	hewettj@holywell.herts.sch.uk
Reception	Blue	Mr G Szajko	szajkog@holywell.herts.sch.uk
Reception	Red	Mrs A Lazar	lazare@holywell.herts.sch.uk
Year 1	Sycamore	Miss H Whiting	whitingh@holywell.herts.sch.uk
Year 1	Maple	Mrs R Hussain	hussainr@holywell.herts.sch.uk
Year 2	Hawthorn	Miss A Hampton	hamptona@holywell.herts.sch.uk
Year 2	Hazel	Miss S Rozan	rozans@holywell.herts.sch.uk
Year 3	Pine	Miss N Kharbanda	kharbandan@holywell.herts.sch.uk
Year 3	Aspen	Miss C Downey	downeyc@holywell.herts.sch.uk
Year 4	Mulberry	Mrs A McLaughlin	mclaughlina@holywell.herts.sch.uk
Year 4	Cedar	Miss P Sammy	<u>sammyp@holywell.herts.sch.uk</u>
Year 5	Chestnut	Mrs Gurunathan Sankaran	sankarann@holywell.herts.sch.uk
Year 5	Elder	Mrs L Clarke	clarkel@holywell.hert.sch.uk
Year 6	Rowan	Mrs L Bancroft Prescott	bancroftprescottl@holywell.herts.sch.uk
Year 6	Birch	Miss L Rogers	rogersl@holywell.herts.sch.uk
Year 6	Elm	Miss L Patrick	patrickl@holywell.herts.sch.uk

HOLYWELL STAR LEARNERS				
Nursery Rayaan		For showing much better listening when he is asked to do something. He is also trying hard to follow instructions that he has been given		
Blue	Eden	For his great independent sentence writing		
Red	Maya	For fantastic independent maths work		
Green	Martin	For beautiful drawings and writing sentences about his pictures		
Sycamore & Maple	Esther For her amazing work ethic and producing fantastic work this week in all lessons			
Hawthorn	Robert	For always having a smile on his fact whilst on Google Classroom		
Hazel	zel Rebeka For creating a beautiful timeline on the life of van Gough			
Pine	Harley For always trying his absolute best in all that he o			
Aspen	Abdullah	For his effort in his art work		
Mulberry	Terrence	For consistently being a fantastic learner in our online sessions, offering answers to challenge himself with his maths learning. Well done, Terrence		
Cedar	Rаууа	For consistently attending her reading interventions and making good progress in her reading		
Chestnut	Ocean	For fantastic contribution during maths online lessons		
Elder	Adam	For starting to use his voice confidently in live lessons		
Elm 1	Shlok	For his excellent work in algebra this week		
Elm 2	Anjali	For always giving 100% effort to everything she does		
Rowan 1	Maya	For showing resourcefulness in maths lessons		
Rowan 2	Kashish	For trying hard at all times		
Birch 1	Enxhi	For excellent research and creating an informative leaflet on Van Gough in his life		
Birch 2	Andrei	For great contribution in Maths and English all week.		

Nicola - Year 4 Cedar Art - Worm Tunnel



Martin - Reception Green




HOLYWELL CHARTER CERTIFICATES			
Nursery Aidan		For talking clearly with his peers and the adults at school	
Blue Mathieu		for not giving up and finishing his sentence	
Red	Matthew	For showing resilience and great imagination whilst building a tower with the big blocks	
Green	Milosz	For settling back into school and trying really hard in al his learning	
Sycamore & Maple	Patrick	For always being resourceful and asking a variety of questions	
Hawthorn	Reece	for continuing to have an excellent attitude towards his learning at home and for always completing his work on time	
Hazel	Qasim	For providing reasons to justify his answers in comprehension tasks	
Pine	Tanmeet	For being consistently resilient in home learning	
Aspen	Grace	For resilience through her maths work	
Mulberry	Husnah	For taking responsibility for her actions in her online learning and using resilience to challenge herself and answer tricky maths questions based on time conversion and using coordinates	
Cedar	Ibrahim	For demonstrating resilience in his learning and for answering questions in the Google Classroom sessions	
Chestnut	Katie	For being resilient in learning division skills	
Elder	Diana	For being responsible for her learning and showing determination to overcome difficulties	
Elm 1	Jayden	For showing resilience during maths lessons	
Elm 2	Jermaine	For his excellent attitude to learning since returning to school	
Rowan 1 Ciara For showing resilien week		For showing resilience when coming into school this week	
Rowan 2	Gaby	For fabulous participation	
Birch 1	Ebrima	For being resilient and working on his editing skills	
Birch 2	Daniella	For showing great resilience and producing an amazing Vincent Van Gough leaflet	

Manan - Reception Blue



Quasim - Year 2 Hazel



Arshags - Year 4 Mulberry Converting 12 hour to 24 hour times Gough

Rebeka - Year 2 Hazel Timeline on the lift of Vincent Van

Vincent van Gogh

Paris to Dicarring skuls

arries

Since Paunturg The Potate Eters

eur offe and core to a menter nospital

6 1884 contract inis 01830 He dided


01889 He confided his

Sames perinting

the stary night.

61875

Pans



Rebeka - Year 2 Hazel

Samanta - Year 2 Hazel Conducting research on Vincent Van Gough

	8.05.20.8
	are vined in coop Jorn? He was bor
W.J.m.	Id viencent vor Graph de? At 37 Age
Very e	therements: you bogh pointed they writers. As a
A in	addi Kun chroni worke hogen woods or menung menung Parke Ha hogen woods or Benung in Black and in 2010 In Berline. Ectaes.
Key y	2entarysi
Calle	Terrer on the place due Forcern
Dinerry	Numpt
Starry	Nyht avis The Rhave
Inises	
Burch	s with Almond Blosson
Bolosso	ning Almand Stee
The	Sturry Wight
Vince	with Turlere sunstants !!
Ohine	with yellow say and sun.
Wheet	Eicht with evens I the red viewerd

Stanley - Year 2 Hazel Number regrouping

01853

1870

MOTES IN

Hadrepy

1888

C needly

a served

08 MZ

was been in

- Netherland

1873

(Mt his

moves to London

1886 Mex Improgedurit

anisks such as money

rand he became to little

his nerry dark colors

) 26-14-12		DATE / /
1) 26-14=12	20 6	
8	10 4	and the second
	10 2	
	12	
2) 29-17=12	2 10	
2) 29-17=12	209	
	10 1	
	101-	(C) 8
3) 3, 4-12-22	20/11	C21-C0
3) 3.4-12-22	10 2	
	202	
	and the	
4) 38-10=22	205	- 100 3 3 - 1 - 1 - 1 - 1 - 1 - 1 - 1 - 1 - 1
4) 3 8-10=22	- 70 5	States and a second
2	20 2	and the second
		to the
5) 41-1=40	40 1	
-) -1 -10	01	
-	400	




Robert - Year 2 Hawthorn - rocket for science


Lily May – Reception Green







Eden - Reception Blue





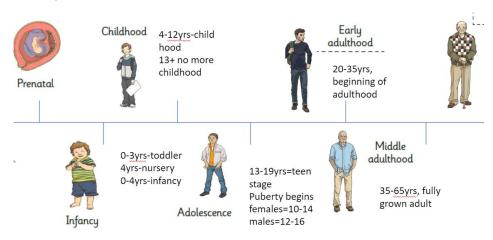
Milosz – Reception Green



in bo	FARMER H bxes which ba fill ?	can he	6 eggs old 36	. He '	How m	store t
00111	he fill ?	1 :	56 V	/		
2) A	School b	uys 89	60 per	nals fe	r jupils	over 3
day	School bi s. How m	any perc	ils did	they	buy ead	h day
		2 :	56	\checkmark		
	-	5		6	" - hu	
3) A	green groa	er E8	5-68	How m	and coo	conuts r
he	sell?	Cosco	oup.		9	
The second		102	~			
	man drove	924	mile	in 7de	NS. On	AVERIAG
	man arous smany mile	es was h	e lacrin	ng in c	hour?	
4 1	1		0	à		
4) A Hou		. 7 7		C DIAL		
Hou	1	nor la	OUT	and the second second	and the second second	
Hou	1	nor la	OUT	and the second second	and the second second	Week.
5) A	1	per ho rey peop	uces (7548 the TC	toxs a	M

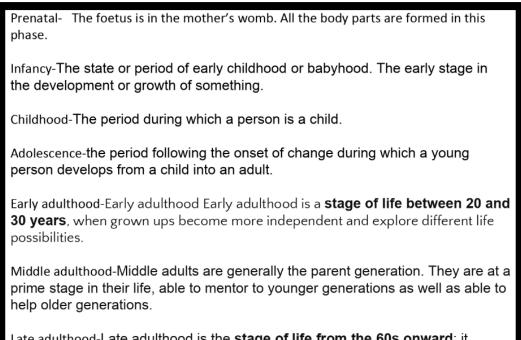
Owen - Reception Blue





Ayesha – Year 5 Elder – human timeline

Arya - Year 5 Elder - human lifecycle explanation



Late adulthood-Late adulthood is the stage of life from the 60s onward; it constitutes the last stage of physical change.




Ritesh Year 2 Hawthorn Humanities work

Miguel – Year 5 Elder – knowledge and facts about animals including humans

 1.1 know that the body is composed of elements including oxygen carbon and calcium 	1.Do organs stop growing ?			
2 The human body people oxygen to	2.Why do we produce saliva ?			
2.The human body needs oxygen to function properly	3.What is stronger our teeth or our skull?			
3.The largest bone in a human body is a femur.	4.Can someone be born with three hands?			
4.In a adult body 25% of bones are in both feet	5.What I the inside of a bone called ?			
5.The biggest human muscle is the glutunes maximus	6.why don't humans and fish have the same bones? 7.How big can a stomach get?			
6.A humans ears and nose never stop growing	8.Why can stomachs grow so big?			
2.000.02	9.What are bones made of ?			

Sean - Year 5 Chestnut - knowledge and facts about human lifecycle

- 1. Some animals are carnivores and some are herbivores
- 2. Some humans can't eat certain things
- 3. Animals hunt for food
- 4. Humans get food from shops or they get ingredients to make food
- 5. A lot of animals are very strong but also a lot are not very strong
- 6. Humans can build up their muscles to get stronger
- 7. A few animals are very slow but a few are very fast
- 8. People can get faster by running or training their legs
- 9. Animals find homes under trees or underground or just stay outside
- 10. People live in homes which humans make and humans buy home
- 1. Which mammal lives the longest?
- 2. What sea creature is a blue whales favourite meal?
- 3. Out of all types of bears, what type of bear is the biggest?
- 4. Are there any animals we don't know about?
- 5. Which whale is the biggest?
- 6. Which land animal can swim the best?
- 7. What's the fastest sea animal?
- 8. What's the weirdest animal?
- 9. What's the most colourful animal?
- 10. What's the most dangerous animal?

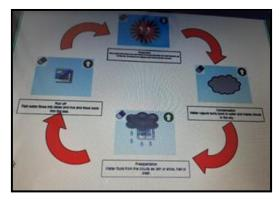


Nicola – Year 5 Cedar – Worm tunnel

Ebrima - Year 6 Birch - Worthy contribution by Ebrima for the Spanish award.

hello-Hola Whats your name?¿ Como te Llamas Thank you- Gracias Please- por favor How are you- ¿Que tal? Goodbye- Adios Which class are you in? ¿Que clas eres tu? Sister - Hermana Brother -hermano herAunt -Tia Uncle – Tio

Megan – Year 4 Cedar Water cycle poster



Jueves 11th Junio 2020 Reply to Oscar: Hola Oscar. Me llano Ayes y iloso diez años." Soy muy bien, qué tak. A the Encanto els holedo y me gueta la prize No me guesta la piña glassis i Odio el ju *1: El vivo Watford, Englaterra. (Likes and dislikes. Megustan los plátanos y los bocadillos. No me gustane el té. Odo tas las vervudas y lasgambas. Me encanta el chocolate y la limonada No me gustan las peras. Me encantan las pruletas.


Ayesha - Year 5 Elder

Andrei – Year 6 Birch Introducing the Spanish award for Year 6

TOP 21 SPANISH WORDS YOU


MUST KNOW

- 1. Hasta luego.
- 2. Buenos dias.
- 3. Que tal.
- 4. Buenas tardes.
- 5. Buenas noches.
- 6. No.
- 7. Si.
- 8. Hasta manana.
- 9. Nos vemos.
- 10. ?cual es tu nombre?
- 11. Yo soy (Andrei)
- 12. Encandado de conocerle, to your friends you can say
- conocerte.
- 13. Gracias. If you want to say thank you very much you can say
- muchas gracias
- 14. De nada
- 15. No hay de que
- 16. Por favor.
- 17. ?perdon?
- 18. Lo siento
- 19. Bienvenidos
- 20. ?Como estas?
- 21. ?que ora es?




Haris - Year 4 Cedar Maths work about coordinates

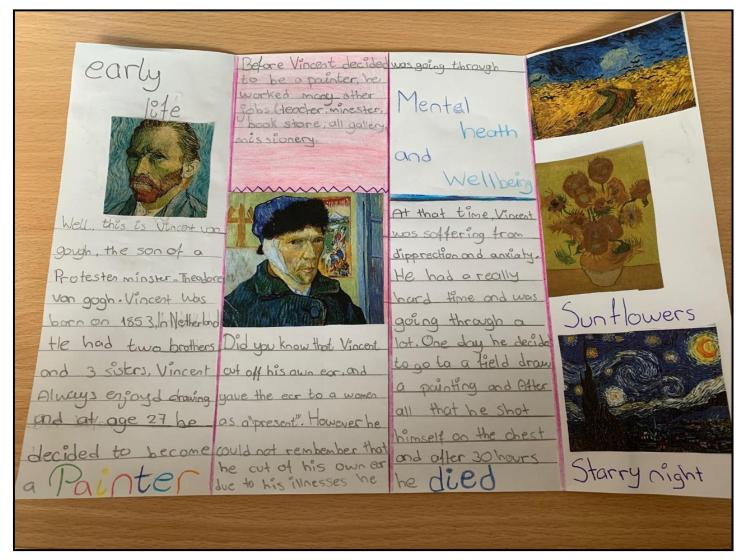
Harley - Year 3 Pine Baking a cake for his Greenland project



Chloe - Year 5 Elder



Enxhi - Year 6 Birch



Nursery







